Athena

APPLICATION:

- Up light, Shadowing, Wall Wash, Silhouette, Architectural Accents, Down light

DESIGNED and CONSTRUCTED for MAXIMUM HEAT TRANSFER:

- 6061 Aluminum Clear Anodized (SSA Model)
- 6061 Aluminum High Performance Enamel (AB, BLK Models)
- High Performance C360 Solid Brass (BR Model)

LED LIFE EXPECTANCY (TM-21 data):

- Greater than 60,000 hours (greater than 20 years at 8 hours per day)

DRIVER SYSTEM:

- Internal Driver constructed with advanced electronics, engineered for optimal heat transfer

INPUT VOLTAGE:

- 10.5 to 18 Volts AC

INSTALLATION and HARDWARE:

- LV181 Ground Stake included
- All stainless steel hardware

LEAD WIRES:

- SPT-2 18 gauge Tinned wire, total lead length is 39"

ELECTRONICS WARRANTY:

- 20 Years

CERTIFICATION:

UL1838 Low Voltage Landscape Lighting

AVAILABLE FINISHES:

Architectural Bronze (AB) Black (BLK)

C360 Solid Brass (BR) Stainless Aluminum (SSA)

LED DATA:


Single LED Output - 3,000K CCT Warm White

4.6VA 3.0 Watts

20W Halogen Equivalent









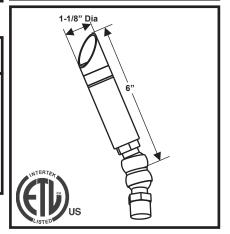


BLK shown with metal leg

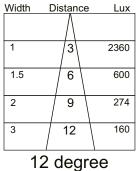


Model #	Wattage	Optics	Finish	Light Output	
MS	20	1 (for 12°) 2 (for 25°) 4 (for 40°) 6 (for 60°)	AB BR BLK SSA	White AMB¹ Amber BLU¹ Blue RBL¹ Royal Blue GRN¹ Green RED¹ Red	

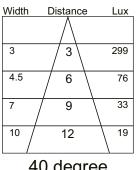
- 1 All Colors are Non-Stock Items and may require up to a 5 7 day lead time
- 2 Compatible when used with Crestron drivers, see page vi for more information

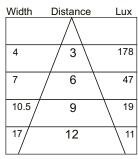


20 Watt



Width	Distance	Lux				
	\wedge					
2.5	/3\	448				
4	6	114				
5.5	9	50				
6	12	29				
25 dograd						





25 degree

40 degree

60 degree

ADDITIONAL FINISHES



Lux testing performed in a controlled environment using AMPROBE test equipment.

Note: Color temperature may appear to vary depending on finish of fixture.